





Results for McKinney, TX
2023 National
Community Survey™





## Civic Communication & Analytics Platform

Smarter, better connected communities. A civic surveying, policy polling, and constituent communication tech platform.

**Questions about our product?** 

Visit <u>www.polco.us</u> to learn more



## **Advanced Survey Science**& Performance Analytics

Data insights to help communities move forward. The premiere provider of professional civic surveys and performance benchmarking analyses.

**Exclusive partners of:** 





#### Role of Resident Surveys in Local Governance



Monitor trends in resident opinion



Inform budget, land use, strategic planning decisions



Measure government performance



Benchmarking to other communities

#### **Facets of Community Livability**







#### The National Community Survey™ in McKinney

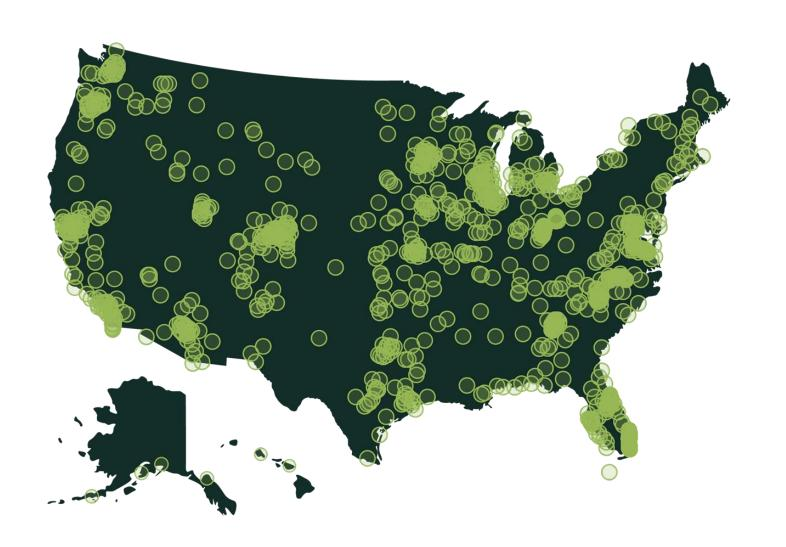


#### The NCS™ for McKinney, ST

- Fourth time conducting The NCS (previous surveys in 2021, 2019, and 2017)
- Survey conducted from January 20, 2023 March 3, 2023
- Mailing approach employed:
  - Probability-based sample of 4,500 randomly selected households
  - 466 total responses received
  - 11% overall response rate
- Non-probability, open-participation survey: 966 responses
- Results statistically weighted to reflect McKinney overall
- 95% confidence interval with a +/- 4% margin of error

#### Polco's Benchmarking Database





More than <u>500</u> comparison communities across the nation.

Representing the opinions of more than <u>50 million</u> residents.

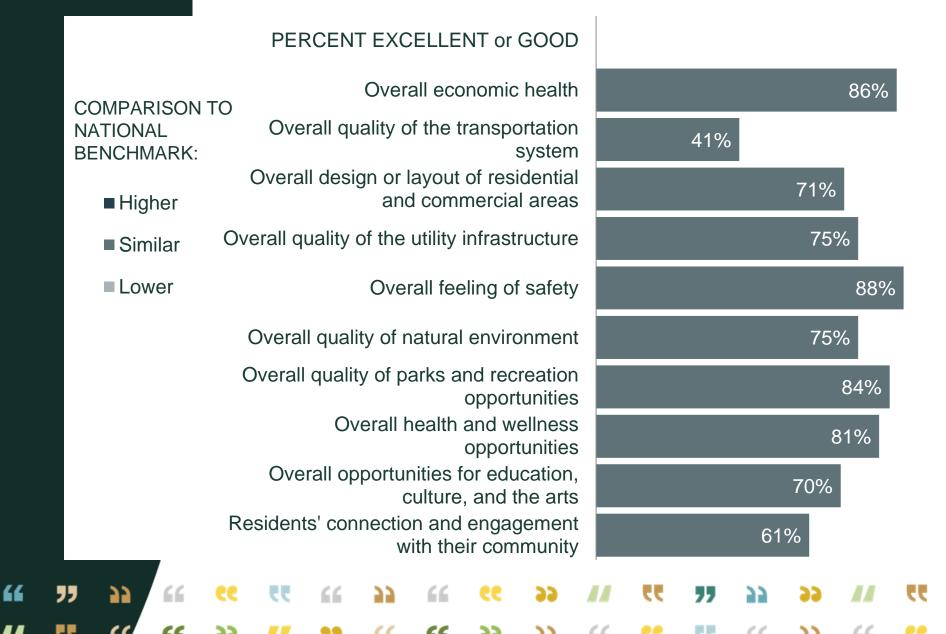


# Overview of Survey Results



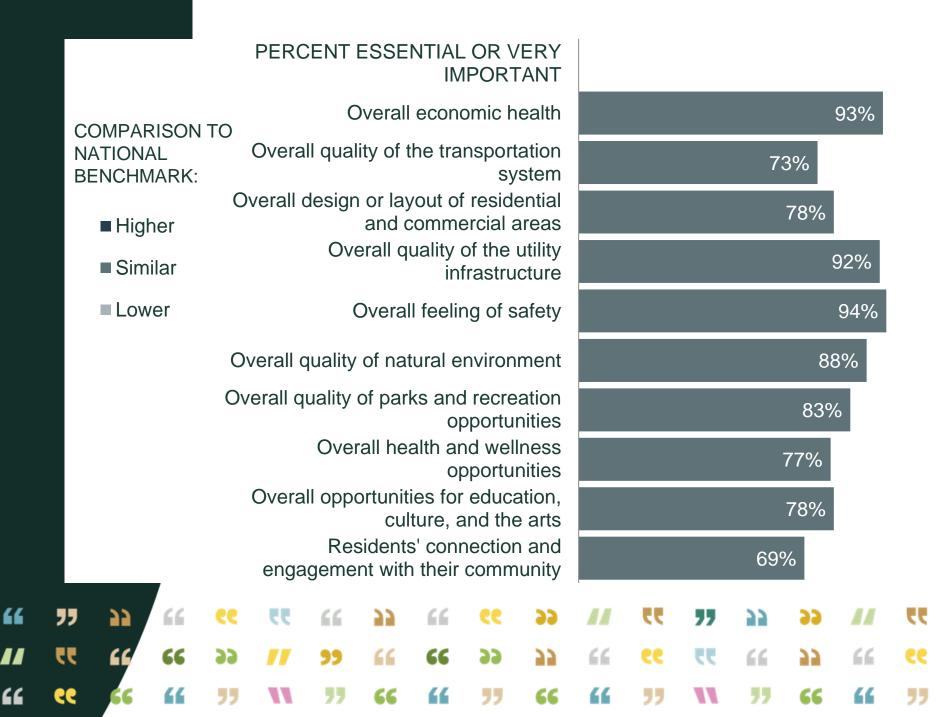


# Facets of Community Livability: Quality



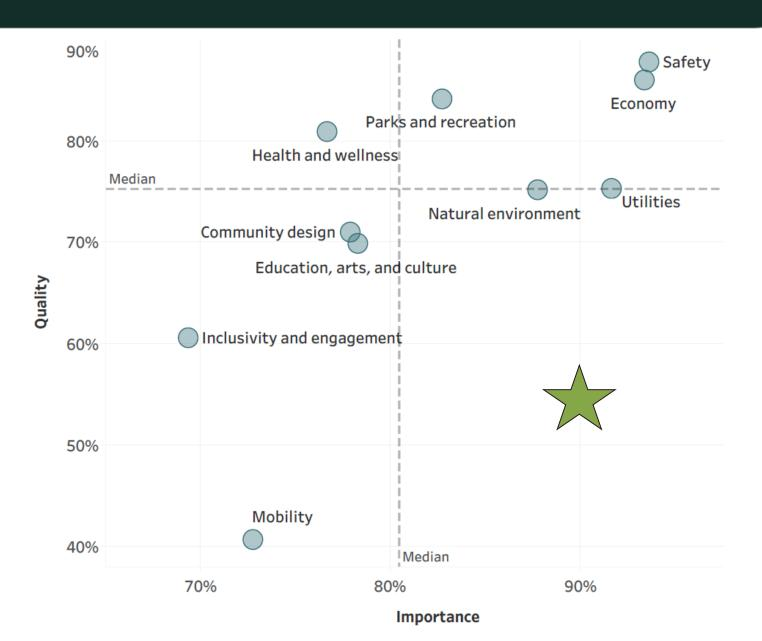


# Facets of Community Livability: Importance



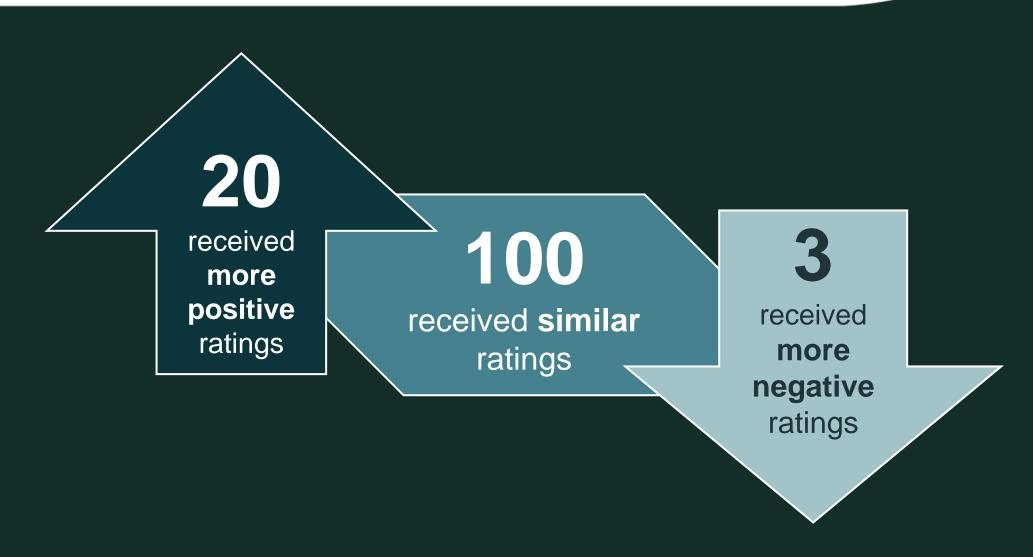
#### **Balancing Quality and Importance**





#### **Comparisons to National Benchmarks**

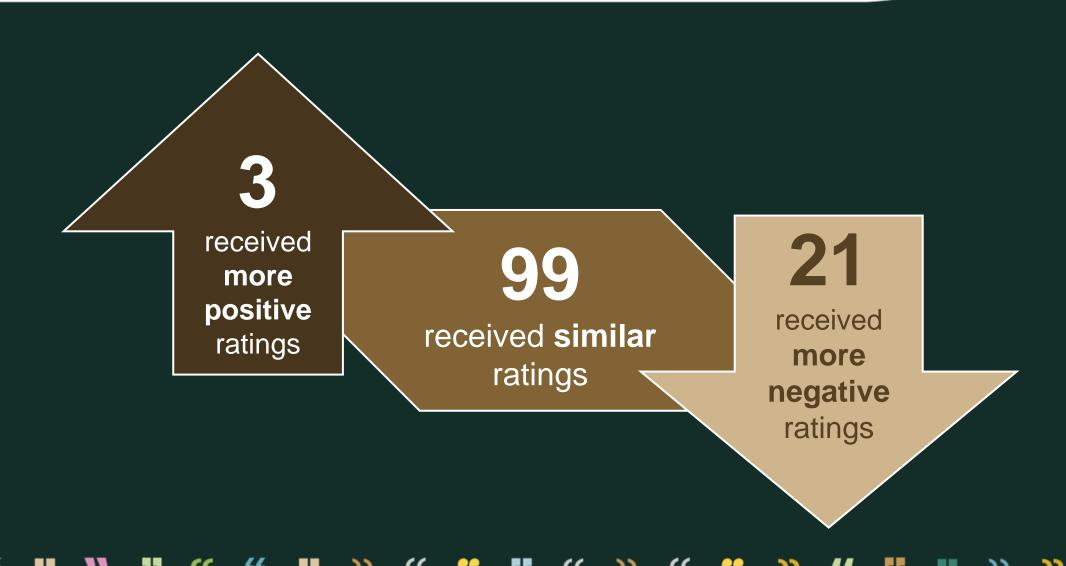






#### Comparisons from 2021 to 2023







#### **Key Findings**



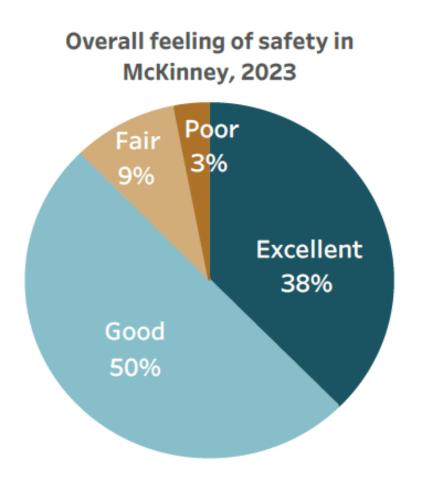


Safety is a community strength and a top priority for McKinney residents.

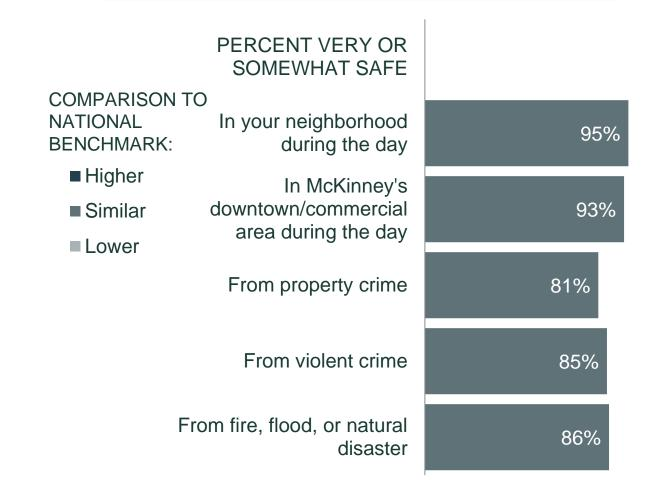


#### Safety in McKinney





#### Please rate how safe or unsafe you feel:

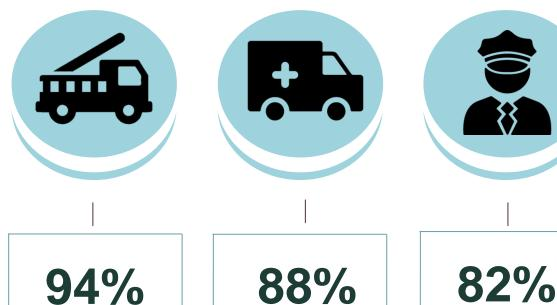


#### Safety Services in McKinney

Fire

services



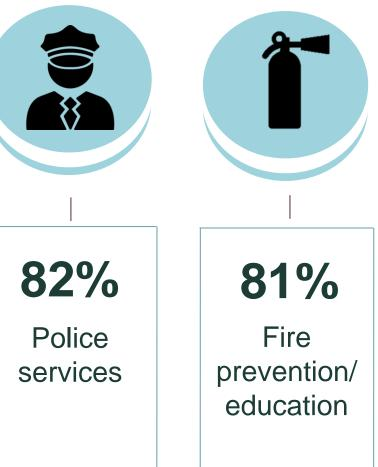


Ambulance/

Emergency

medical

services



Percent excellent or good
All similar to national benchmarks

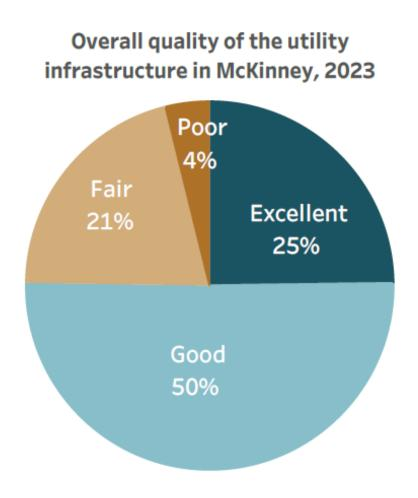


Residents value the City's utility infrastructure.

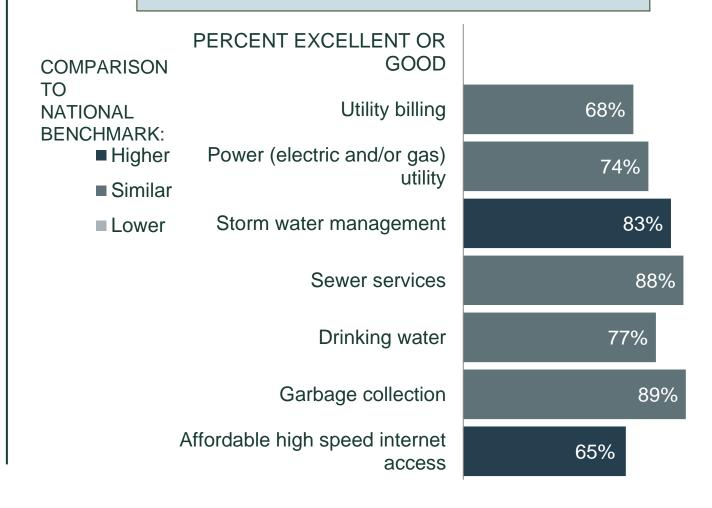


#### **Utilities in McKinney**





Please rate the quality of each of the following services in McKinney:





McKinney's community design may be a potential area of opportunity for the city.

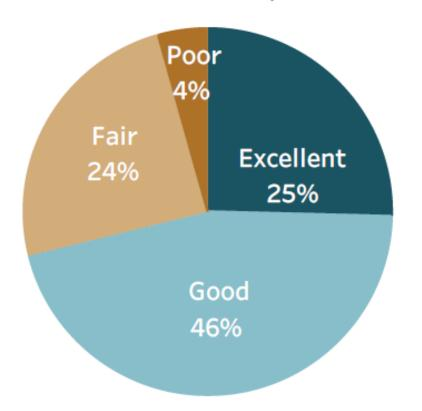


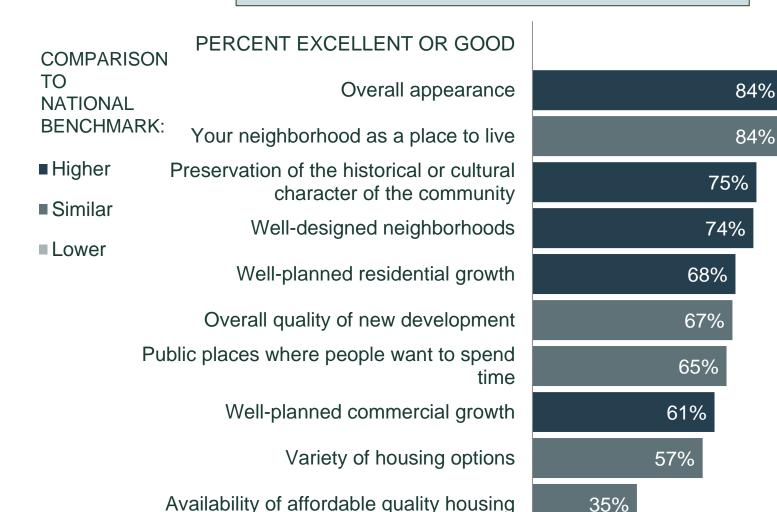
#### **Community Design in McKinney**



Please rate each of the following in the McKinney community:

Overall design or layout of McKinney's residential and commercial areas, 2023





# Additional Special Topics

13. Please indicate how much of a source, if at all, you consider each of the following to be for obtaining
information about the City government and its activities, events and services:

	Major	Minor	Not a
	source	<u>source</u>	<u>source</u>
City website (www.mckinneytexas.org)	1	2	3
Local newspapers	1	2	3
City electronic newsletter	1	2	3
City communications via social media (Facebook, Twitter, YouTube, Instagram, Nextdo	or)1	2	3
City Council meetings and other public meetings (in person or watching on TV or onlin	e)1	2	3
City online annual report	1	2	3
Talking with City officials	xtopic area 1	2	3
Water bill inserts	1	2	3
Word-of-mouth	1	2	3
Homeowner's Association communications	1	2	3

#### 14. Please indicate how much of a priority, if at all, each of the following amenities are to you for improving the quality of life in McKinney:

	High	Medium	Not a
	<u>priority</u>	<u>priority</u>	<u>priority</u>
Expanded and connected hike and bike trail system	1	2	3
Investment in updating existing parks and sports complexes	1	2	3
Outdoor entertainment venue	1	2	3
Retail, restaurant and entertainment options	1	2	3
Outdoor/adventure activities (e.g., zip line, wake boarding)	1	2	3
Creating/preserving open lands	1	2	3
Investment in building new parks and sports complexes	1	2	3
Recreational tourism projects (e.g., water park, wave pool, whitewater rafting,			
dedicated triathlon course)	1	2	3
Tournament-grade destination sports complex (e.g., outdoor and indoor competition			
fields, training facilities, on-site hotels)	1	2	3
Municipal golf course	1	2	3
Community culture and arts center	1	2	3

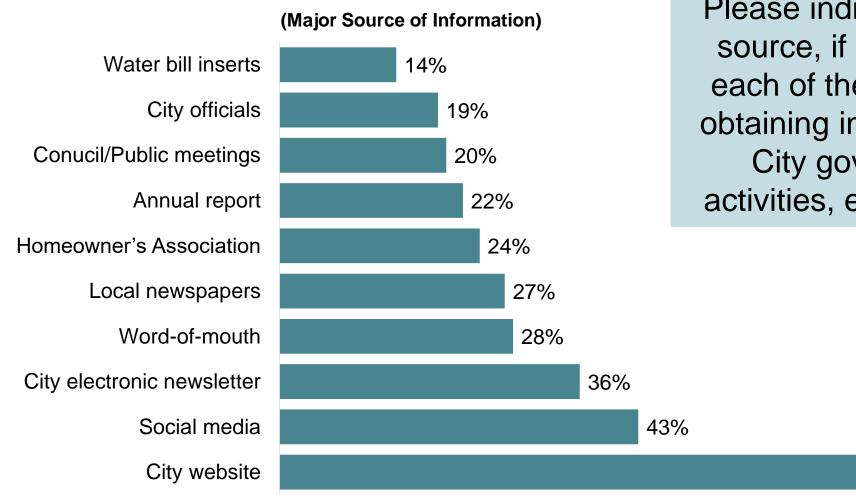
#### 15. How visible is the McKinney Police Department in your neighborhood and throughout the City (marked cars, foot, bike or mounted patrols)?

• verv visible • Somewhat visible	O	Very visible	Somewhat visible
-----------------------------------	---	--------------	------------------

_							
	Ν	O	t	at	· a	П	vis

#### Special Topic: City Government Communications





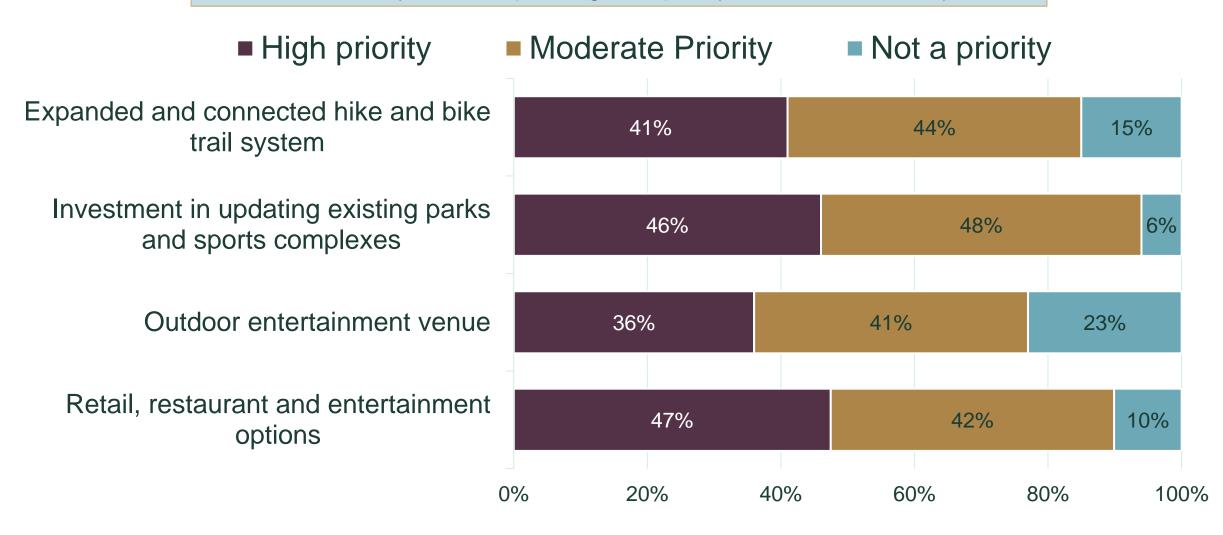
Please indicate how much of a source, if at all, you consider each of the following to be for obtaining information about the City government and its activities, events and services:

70%

#### **Special Topic: McKinney Amenities**



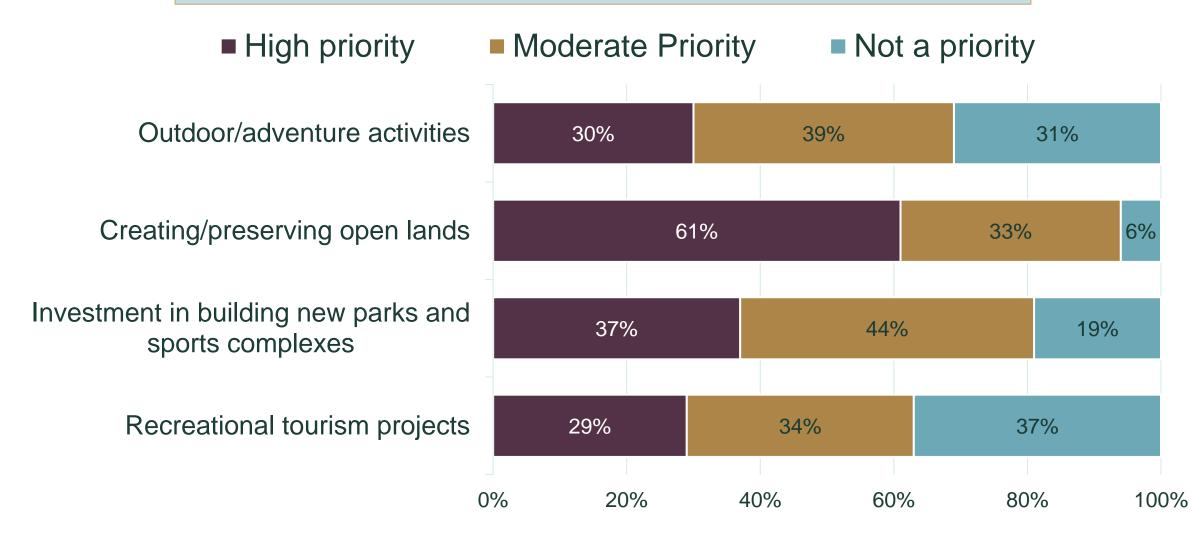
Please indicate how much of a priority, if at all, each of the following amenities are to you for improving the quality of life in McKinney:



#### **Special Topic: McKinney Amenities**



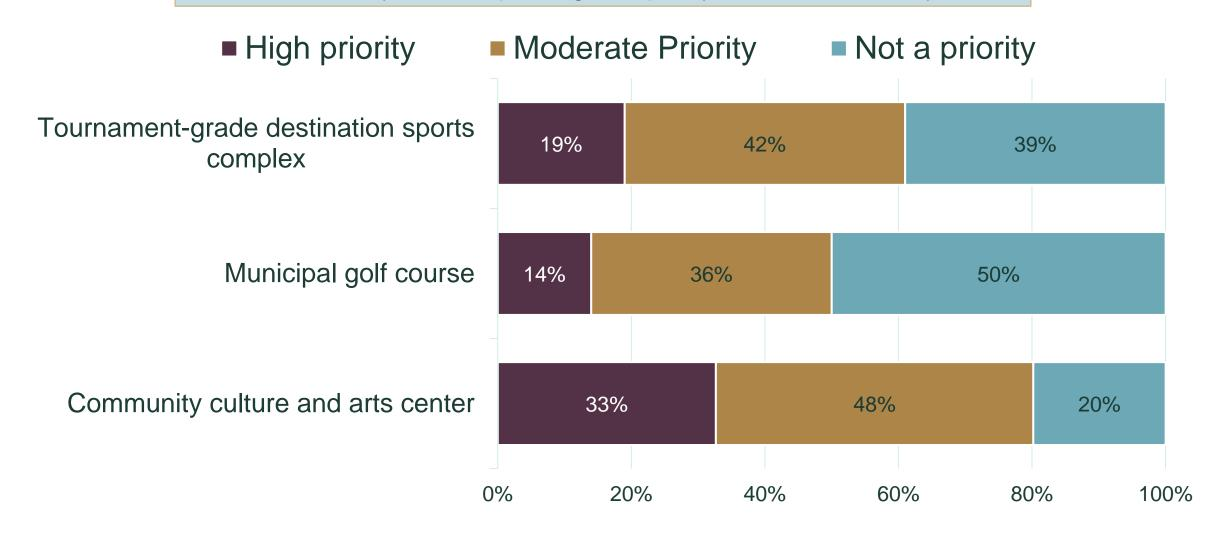
Please indicate how much of a priority, if at all, each of the following amenities are to you for improving the quality of life in McKinney:



#### **Special Topic: McKinney Amenities**



Please indicate how much of a priority, if at all, each of the following amenities are to you for improving the quality of life in McKinney:





# Summary of Conclusions

- Safety is a community strength and a top priority for McKinney residents.
- Residents value the City's utility infrastructure.
- McKinney's community design may be a potential area of opportunity for the city.



#### **Debriefing The Survey Results**

What findings did you expect?

What findings were surprising?

Are there areas where you need to dig deeper?

In what areas should you focus?

#### **Continue Resident Engagement on Polco**




Don't let the community input and dialogue conclude with the survey.



#### Share



#### **Analyze**



- Library of professional civic content
- Easily post custom surveys & polls

- Representative samples of households
- Accumulating residents on digital panels

- Maps, trendlines and dashboards
- Advanced benchmarking analyses

#### **Polco Performance Dashboards**





More participation



Good government



More informed participation



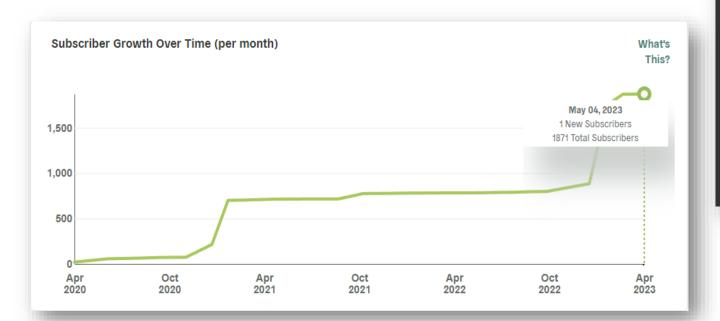
Data driven performance management

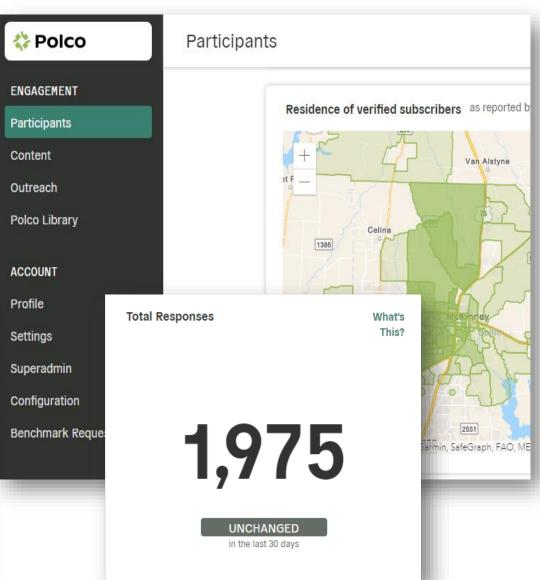


Better balanced participation



Save staff time and effort





### Questions?

### Thank you!

Joe Dell'Olio Senior Survey Associate Polco/National Research Center joe@polco.us

